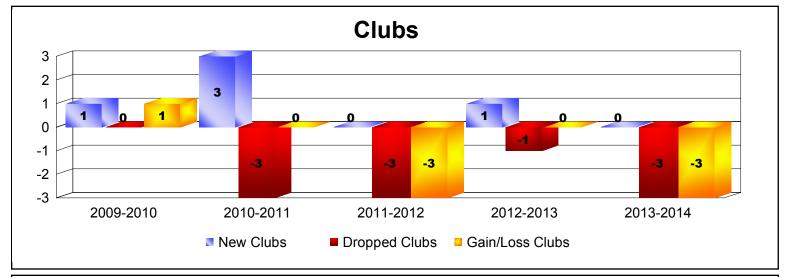
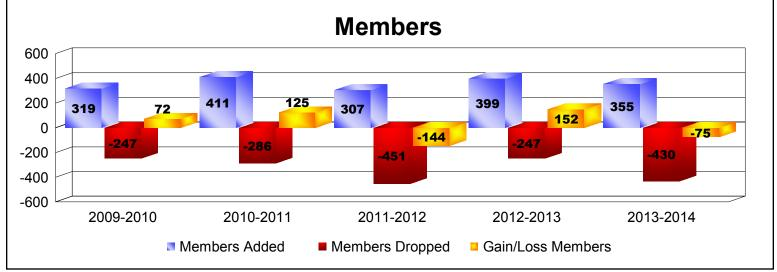
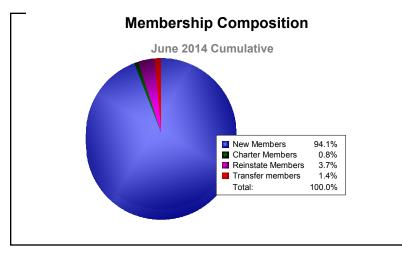
District 300 F

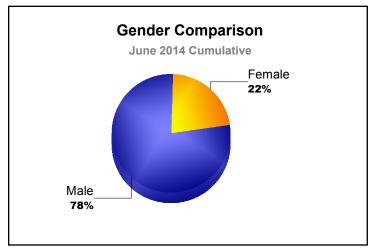
As of June 2014 Cumulative

Year	New Clubs	Dropped Clubs	Gain/ Loss Clubs	New Members	Charter Members	Reinstate Members	Transfer Members	Total Member Added	Total Members Dropped	Gain/ Loss Members
2009-2010	1	0	1	265	20	20	14	319	-247	72
2010-2011	3	-3	0	307	90	9	5	411	-286	125
2011-2012	0	-3	-3	294	0	11	2	307	-451	-144
2012-2013	1	-1	0	351	33	12	3	399	-247	152
2013-2014	0	-3	-3	334	3	13	5	355	-430	-75
Average	1	-2	-1	310	29	13	6	358	-332	26









MBR0065 Page 1 of 1 9/2/2014 12:30:11PM